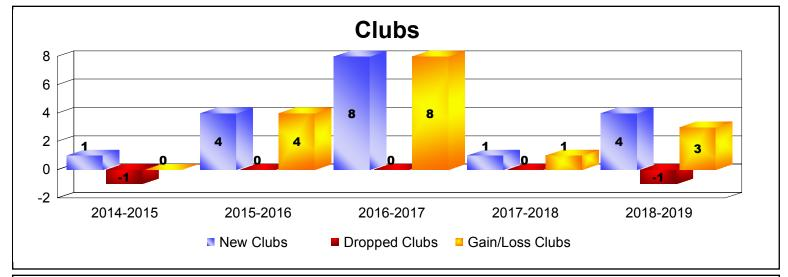
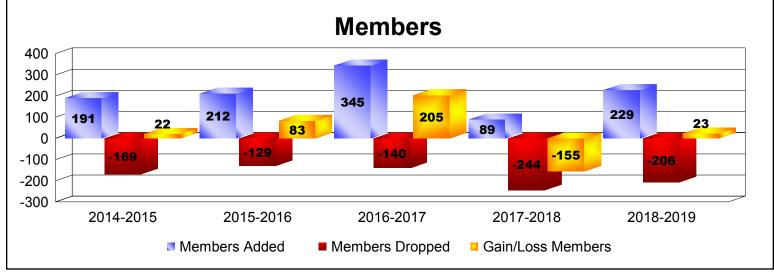
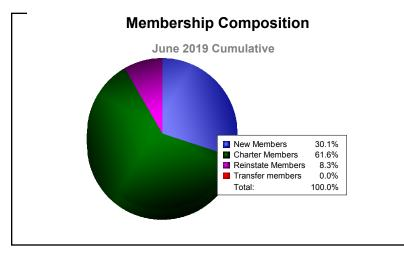
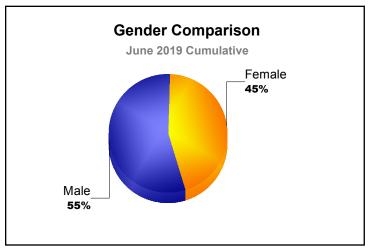
District 132 As of June 2019 Cumulative

Year	New Clubs	Dropped Clubs	Gain/ Loss Clubs	New Members	Charter Members	Reinstate Members	Transfer Members	Total Member Added	Total Members Dropped	Gain/ Loss Members
2014-2015	1	-1	0	122	47	18	4	191	-169	22
2015-2016	4	0	4	98	99	13	2	212	-129	83
2016-2017	8	0	8	161	174	9	1	345	-140	205
2017-2018	1	0	1	56	21	10	2	89	-244	-155
2018-2019	4	-1	3	69	141	19	0	229	-206	23
Average	4	0	3	101	96	14	2	213	-178	36









MBR0065 Page 1 of 2 10/3/2019 3:10:57PM

District 132 As of June 2019 Cumulative

Year	New Clubs	Dropped Clubs	Gain/ Loss Clubs	New Members	Charter Members	Reinstate Members	Transfer Members	Total Member Added	Total Members Dropped	Gain/ Loss Members
2014-2015	0	-4	-4	6	0	0	0	6	-82	-76
2015-2016	0	0	0	1	0	1	0	2	-8	-6
2016-2017	0	-1	-1	0	0	0	0	0	-5	-5
Average	0	-2	-2	2	0	0	0	3	-32	-29

